

Buy it for looks. Buy it for life.®

There is more than 1 version of this model Page down to identify the version you have

#### **DESCRIPTION**

- · Metal construction with various finishes identified by suffix
- Installed on 6" (152mm) to 16" (406mm) centers
- 1/2" IPS connections
- Diverter valve includes an integral vacuum breaker
- Includes metal pop-up type waste assembly

### **OPERATION**

- · Lever style handles
- Hot side counterclockwise to open (clockwise to close)
- Cold side clockwise to open (counterclockwise to close)
- Water flow is diverted by turning the knob counterclockwise for fill and clockwise for rosetta spray

#### **CARTRIDGE**

- 116719 diverter cartridge
- 1234 cartridge design for hot and cold valves
- Nonmetallic and stainless steel material

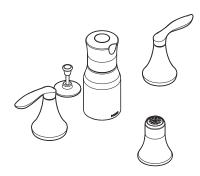
#### **STANDARDS**

- Third party certified to meet ASME A112.18.1/CSA B-125.1, and all requirements referenced therein
- ADA for lever handles

#### WARRANTY

- Lifetime limited warranty against leaks, drips and finish defects to the original consumer purchaser
- 5 year warranty if used in commercial installations

# **Specifications**

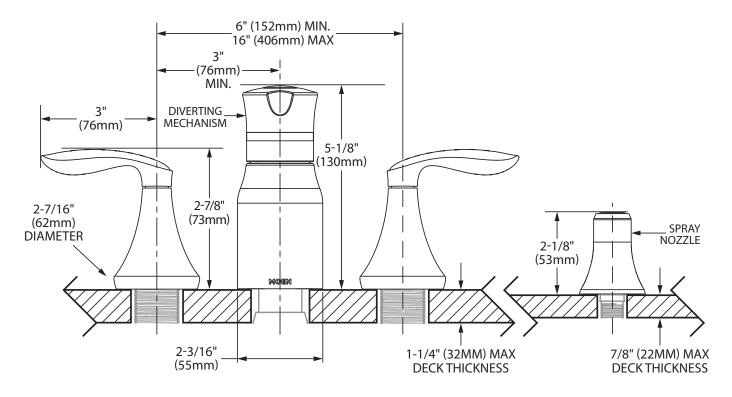


## EVA™ Two Handle Bidet with Metal Waste Assembly

Models: T5220 series
Valve: 9265

**NOTE:** Minimum Diameter Holes for Installation

Diverter Valve - 1-1/8" (29mm) Handle Valves - 1-1/8" (29mm) Spray Nozzle - 5/8" (16mm) Lift Rod Escutcheon - 1/2" (13mm)



## **CRITICAL DIMENSIONS**

(DO NOT SCALE)

FOR MORE INFORMATION CALL: 1-800-BUY-MOEN www.moen.com



Buy it for looks. Buy it for life.®

#### **DESCRIPTION**

- Metal construction with chrome plated, oil rubbed bronze, or LifeShine\* brushed nickel finish
- Installed on 6" (152mm) to 16" (406mm) centers
- 1/2" IPS connections will accept standard ball nose connection for 3/8" tubing
- Diverter valve includes an integral vacuum breaker
- Includes metal pop-up type waste assembly

#### **OPERATION**

- Lever style handles, 180° rotation
- Hot side counterclockwise to open (clockwise to close)
- Cold side clockwise to open (counterclockwise to close)
- Water flow is diverted by turning the knob counterclockwise for fill and clockwise for rosetta spray

#### **CARTRIDGE**

- 94831 diverter cartridge
- 1224 cartridge design for hot and cold valves
- Nonmetallic and stainless steel material

#### **STANDARDS**

 Third party certified by CSA to meet CSA B-125,ASME A112.18.1M and all requirements referenced therein

#### WARRANTY

- Lifetime limited warranty against leaks, drips and finish defects to the original consumer purchaser
- 5 year warranty if used in commercial installations

## Specifications



## EVA™ Two Handle Bidet with Metal Waste Assembly

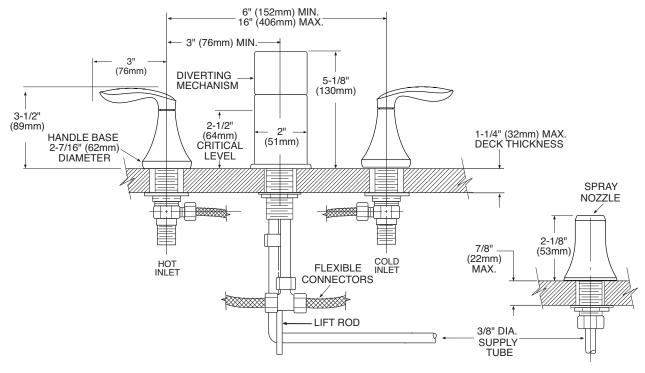
Models: T5220, T5220BN, T5220ORB

**NOTE:** The 9200 valve cannot be used with

Non Rim Flush Bidet Fixtures

**NOTE:** Minimum Diameter Holes for Installation

Diverter Valve - 1" (25mm) Handle Valves - 1-1/8" (29mm) Spray Nozzle - 5/8" (16mm) Lift Rod Escutcheon - 1/2" (13mm)



### **CRITICAL DIMENSIONS**

(DO NOT SCALE)