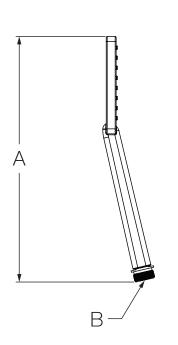


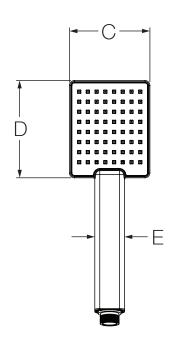
0195-2W (CD0195-2W) Square Hand Shower **Installation Guide**



Specification
Square Hand Shower shall include 2.0 gpm (7.6 L/min) flow restrictor. Square Hand Shower shall be made from plastic construction, plated in standard polished chrome finish.
Compliance
-ASME A112.18.1/CSA B125.1 -WaterSense @ 1.5 gpm & 2.0 gpm
Warranty
Limited Lifetime - to the original end purchaser in consumer/residential installations. 5 Years - for industrial/commercial installations. Refer to www.symmons.com/warranty for complete

Dimensions

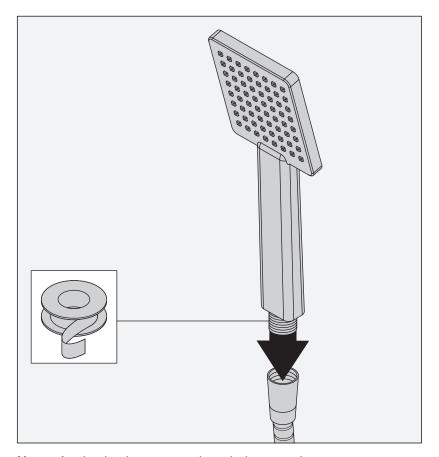




Measurements			
Α	9-11/16", 246 mm		
В	G 1/2"		
С	3-3/16", 81 mm		
D	3-7/8", 98 mm		
Е	1-3/16", 30 mm		

Note: Dimensions subject to change without notice.

Parts Breakdown



Tools Required for Installation		
Adjustable Wrench		
Plumber Tape		

Note: Apply plumber tape to threaded connection.

MARNING: This product can expose you to chemicals including lead, which is known to the state of California to cause cancer, birth defects, or other reproductive harm. For more information, go to www.P65Warnings.ca.gov.