

SPECIFICATION SHEET REFLEX™ STORM

VESSEL SINK

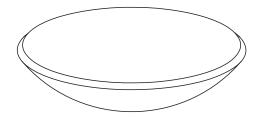
RVE180SBC | RVE180SCG | RVE180SGG

FEATURES

- Depth, clarity and strength of tempered glass
- Added dimensions of textures, color and design
- Standard glass vessel drain outlet

COLORS / FINISHES

BC: Blue / CopperCG: Copper / GreyGG: Green / Gold



NOMINAL DIMENSIONS

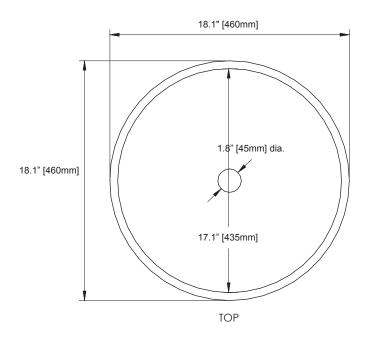
■ 18.1" Diameter x 4.75" Height

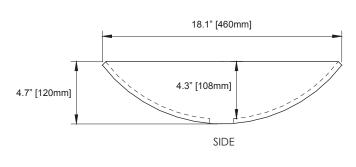
SPECIFIED MODEL

MODEL	DESCRIPTION	COLORS / FINISHES
RVE180SBC	REFLEX Vessel Sink	☐ Blue Copper
RVE180SCG	REFLEX Vessel Sink	□ Copper Grey
RVE1680SGG	REFLEX Vessel Sink	☐ Green Gold

RECOMMENDED COMPONENT			
MR100BN / CP	Mounting Ring	□ Brushed Nickel	□ Chrome
UM100BN / CP	Umbrella Pop-up Drain	□ Brushed Nickel	□ Chrome

PRODUCT DIAGRAM





06.2015